August 23-28, 2014/ N=1,000 Registered "likely" voters/SPLIT SAMPLE A/B/ $\pm 3.1\%$ M.O.E.



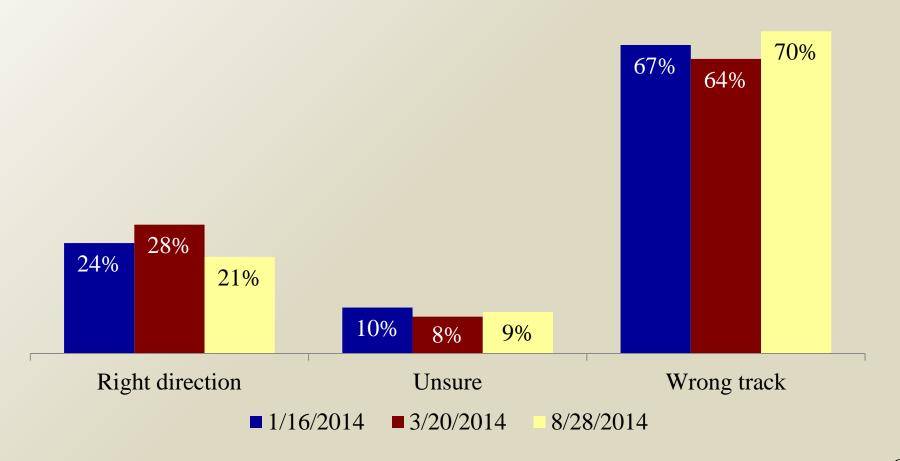
THE GEORGE WASHINGTON BATTLEGROUND POLL

A national survey of 1,000 Registered "Likely" Voters

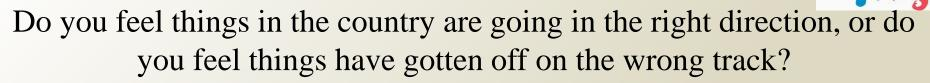


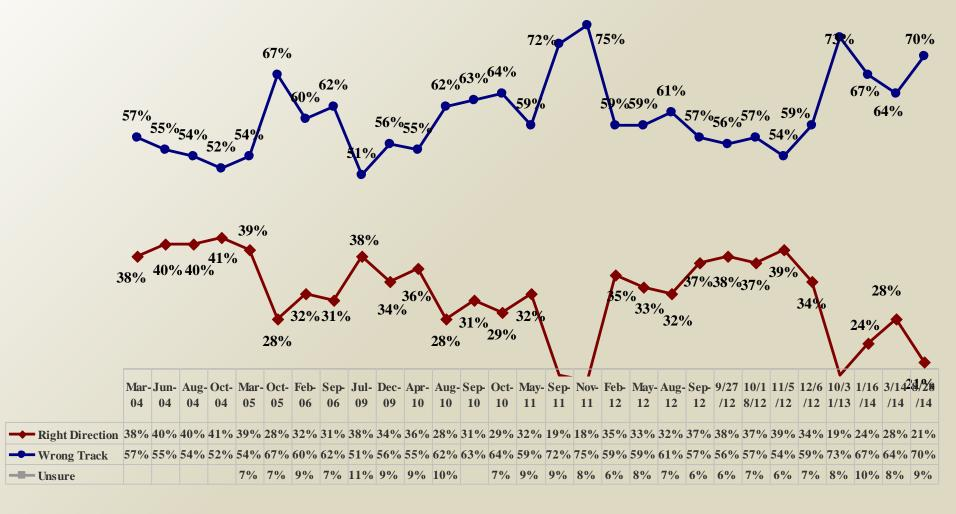


Do you feel things in the country are going in the right direction, or do you feel things have gotten off on the wrong track?



October 27-31, 2013/ N=1,000 Registered "likely" voters / $\pm 3.1\%$ M.O.E.





August 23-28, 2014/ N=1,000 Registered "likely" voters/SPLIT SAMPLE A/B/ $\pm 3.1\%$ M.O.E.



Being as specific as you can, what are one or two reasons why you think the country is headed in the right direction?

Split sample A only

(If "Right direction" in Q1, Asked of N= 106 Respondents, or 10.4% of Sample)

Q1-1 Open-Ended Responses	Among Voters Selecting "Right Direction"	Among All Voters
Healthcare going well	21.3%	2.2%
Economy doing better / stock market	18.6%	1.9%
Jobs up / unemployment down	17.2%	1.8%
General positive	13.8%	1.4%
Positive feeling about Obama	13.6%	1.4%
Other	8.1%	0.8%
Housing market better / new jobs and construction	4.1%	0.4%
Unsure / Refused	3.3%	0.3%

August 23-28, 2014/ N=1,000 Registered "likely" voters/SPLIT SAMPLE A/B/ ±3.1% M.O.E.



Being as specific as you can, what are one or two reasons why you think the country is off on the wrong track?

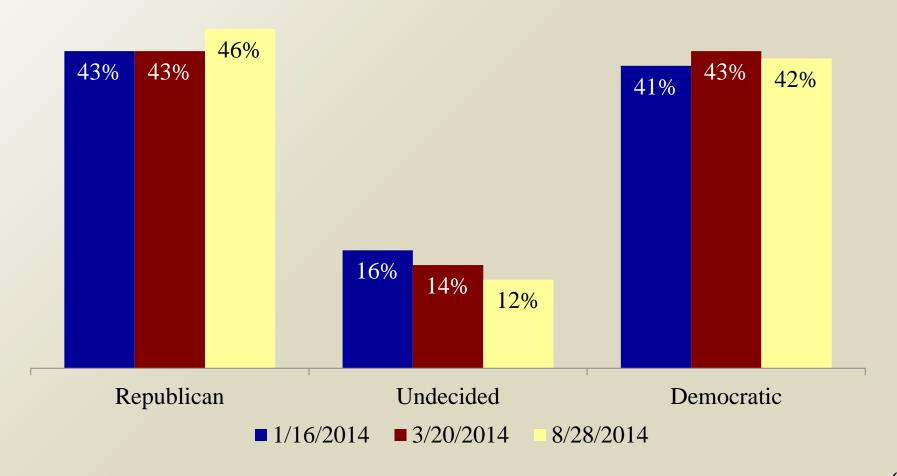
Split sample A only

(If "Wrong track" in Q1, Asked of N= 375 Respondents, or 37% of Sample)

Q1-2 Open-Ended Responses	Among Voters Selecting "Wrong Track"	Among All Voters
Have issues with Obama / country has lack of leadership	19.3%	7.1%
Foreign conflicts / poor foreign policy	12.0%	4.5%
Have issues with Congress	11.4%	4.2%
The economy is poor	8.7%	3.2%
Other issues /education, losing religion	7.7%	2.9%
Other	6.4%	2.4%
There is too much gov't spending	6.3%	2.3%
Issues with Obamacare	5.1%	1.9%
There is a lack of jobs, especially good jobs	5.1%	1.9%
Immigration issues	3.8%	1.4%
Unsure / Refused	3.5%	1.3%
Police shootings / police militarization / racism	3.3%	1.2%
Government is too big	2.9%	1.1%
Republicans	2.3%	0.9%
Taxation / wealth gap	2.0%	0.7%



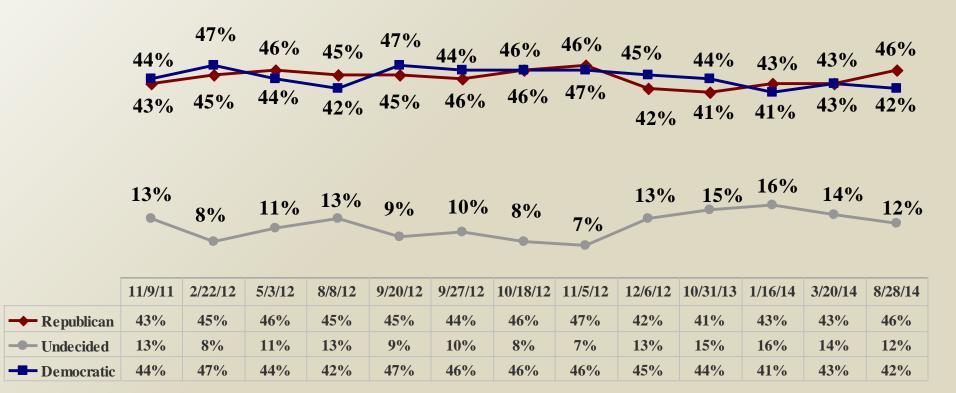
If the election for Congress were being held today, and you had to make a choice, would you be voting for the Republican candidate or the Democratic candidate, in your Congressional district?



October 27-31, 2013/N=1,000 Registered "likely" voters $/\pm3.1\%$ M.O.E.



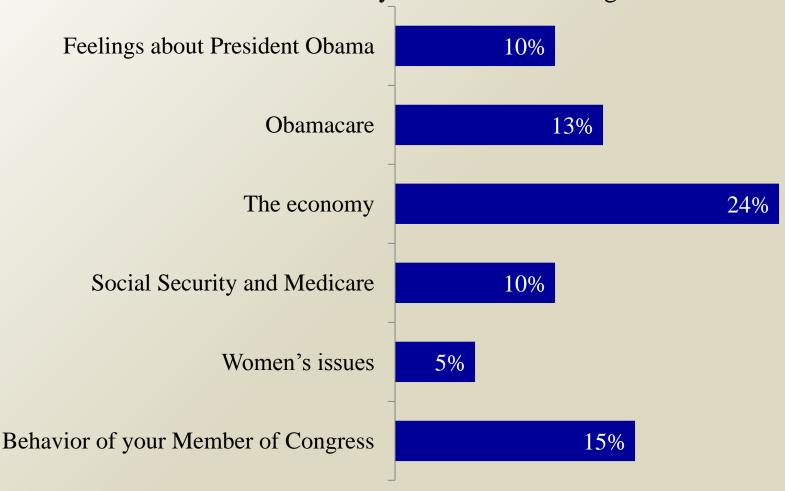
If the election for Congress were being held today, and you had to make a choice, would you be voting for, the Republican candidate or the Democratic candidate, in your Congressional district?



August 23-28, 2014/ N=1,000 Registered "likely" voters/SPLIT SAMPLE A/B/ $\pm 3.1\%$ M.O.E.

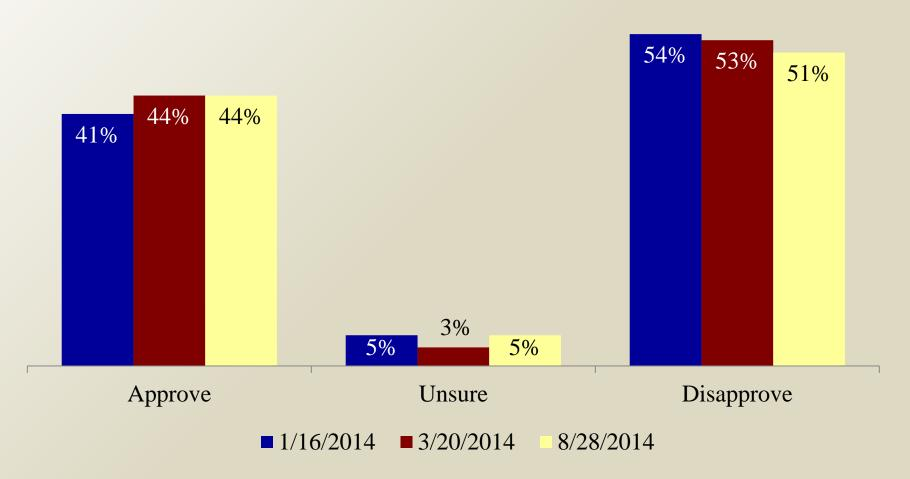


What is most likely to drive your vote for Congress? Would you say it will be...
Your feelings about President Obama; Obamacare; The economy; Social Security and Medicare; Your feelings on women's issues, or
The behavior of your Member of Congress?





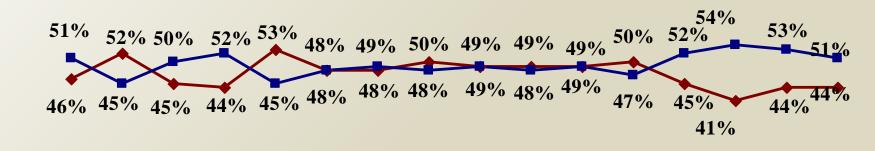
How would you rate the job Barack Obama has been doing as President? Do you approve or disapprove of the job he is doing?

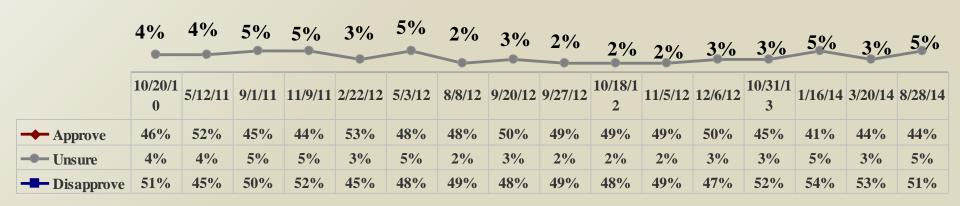


October 27-31, 2013/ N=1,000 Registered "likely" voters / $\pm 3.1\%$ M.O.E.



How would you rate the job Barack Obama has been doing as President? Do you approve or disapprove of the job he is doing?





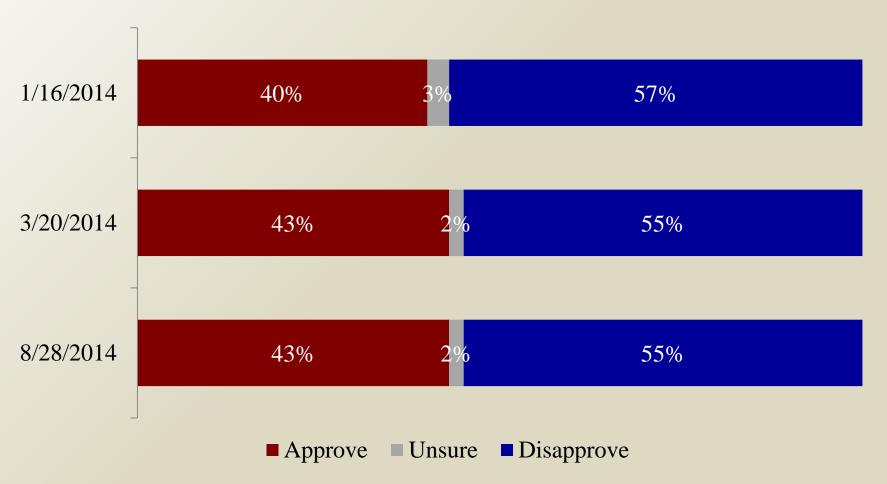
August 23-28, 2014/ N=1,000 Registered "likely" voters/SPLIT SAMPLE A/B/ $\pm 3.1\%$ M.O.E.



I am going to read you several issues. For each one, please tell me if you approve or disapprove of the job that President Obama is doing on this issue.

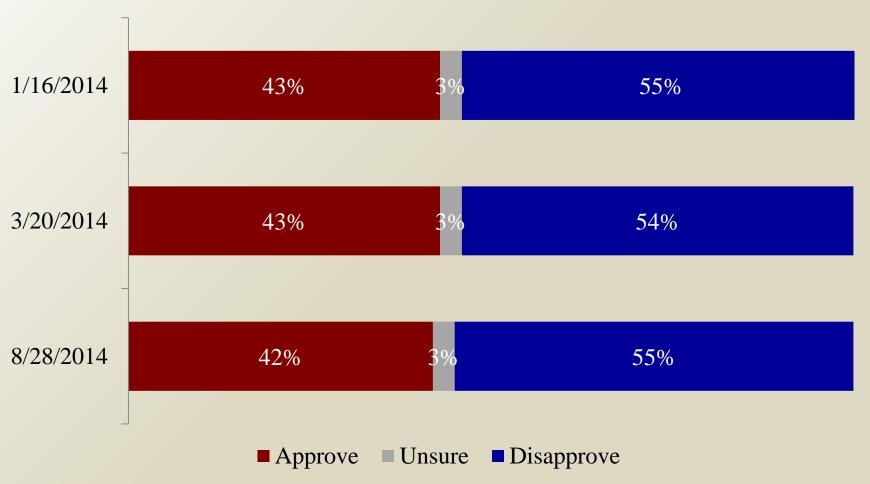
Here is the first one:

The Economy



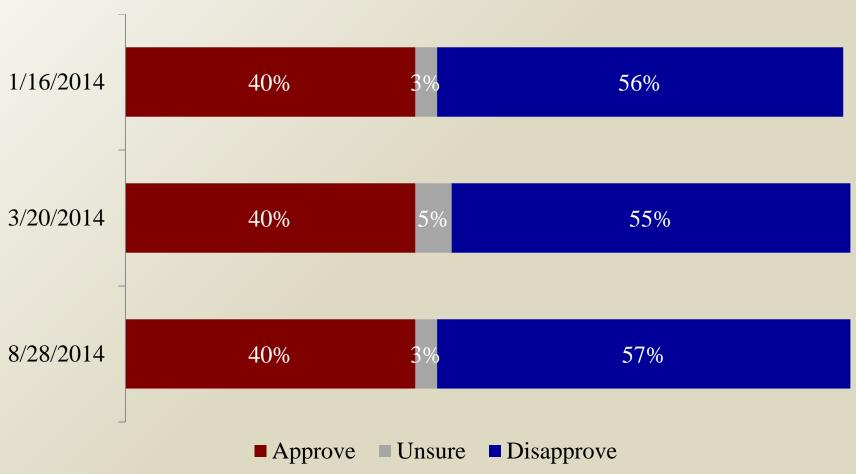


Solving problems



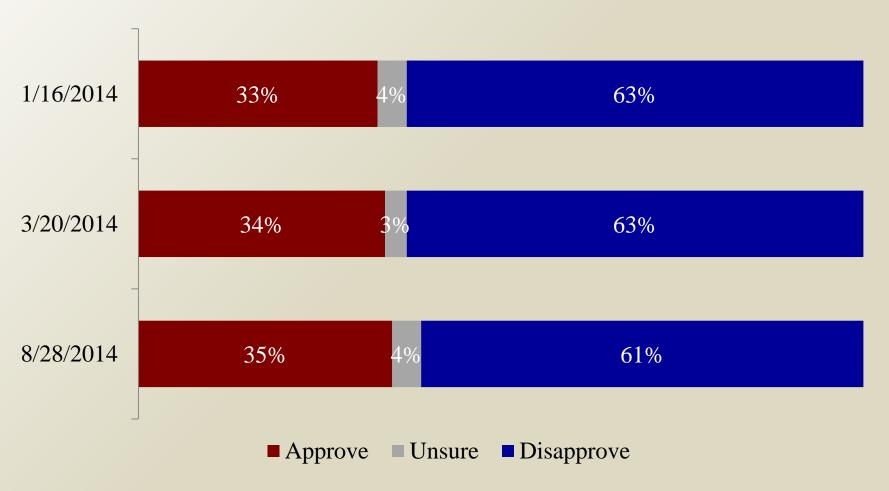


Working with Congress



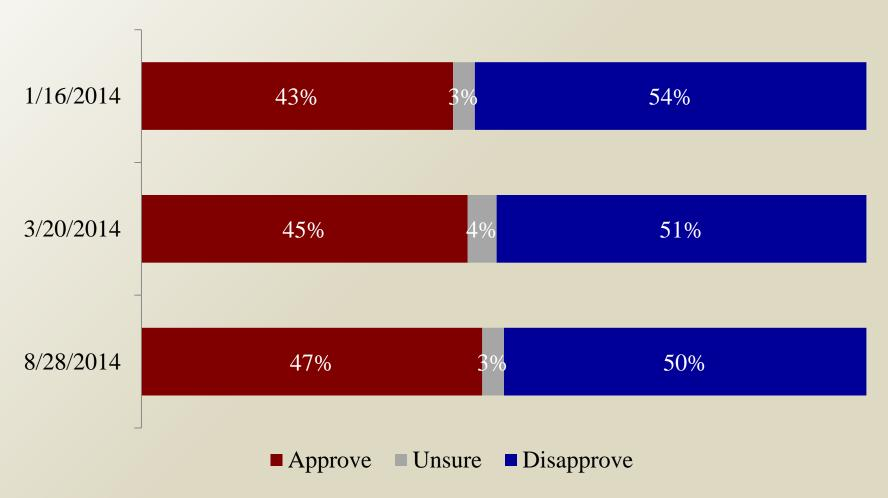


The federal budget and spending



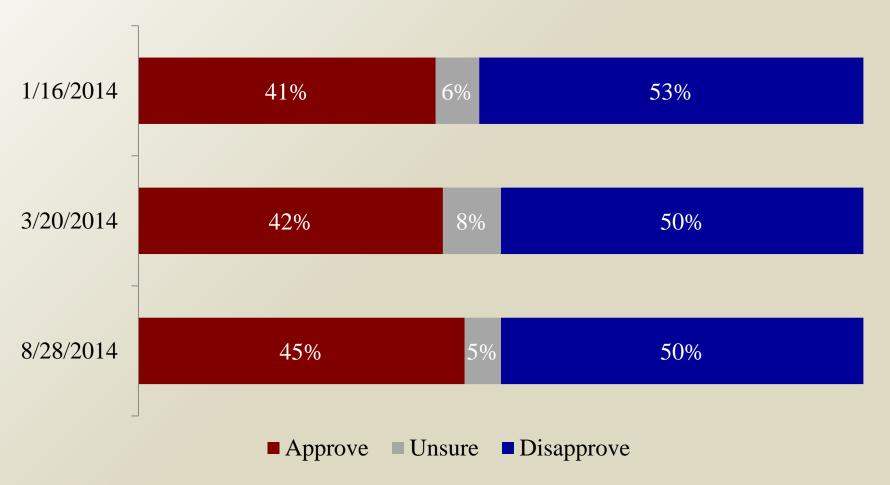


Jobs



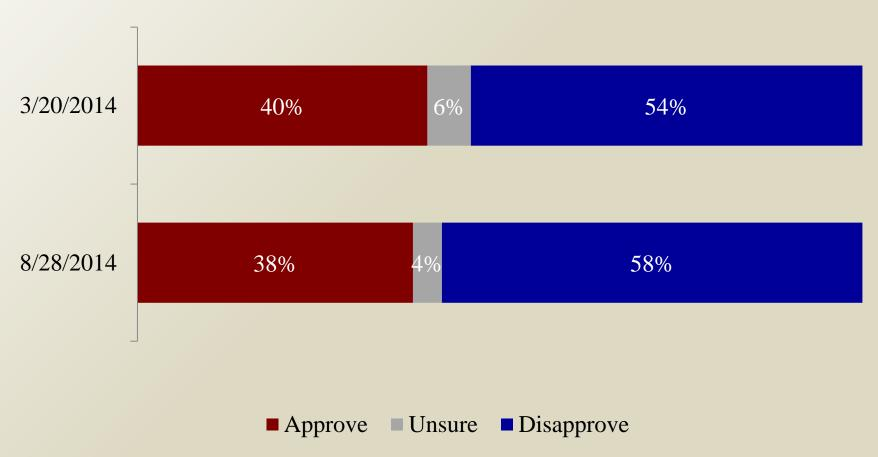


Taxes



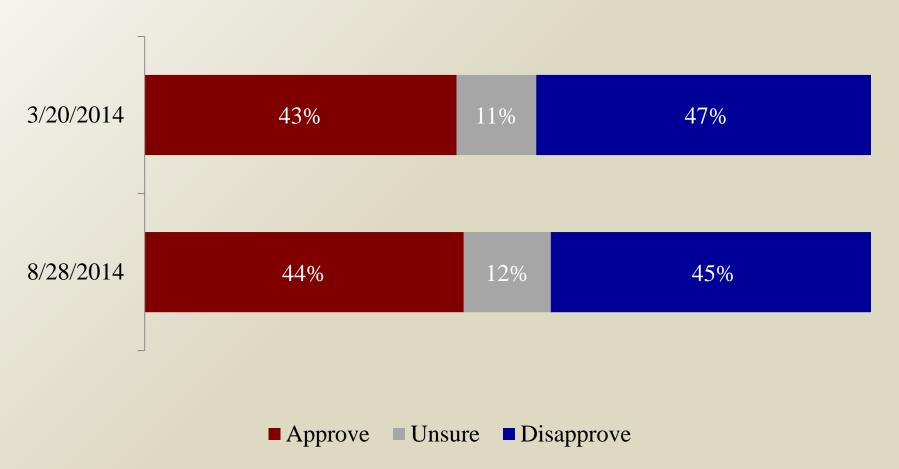


Foreign policy



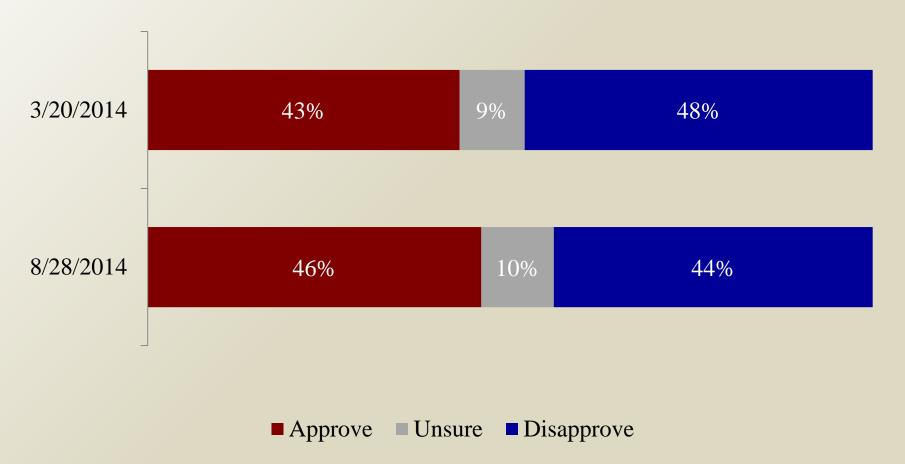


Social Security



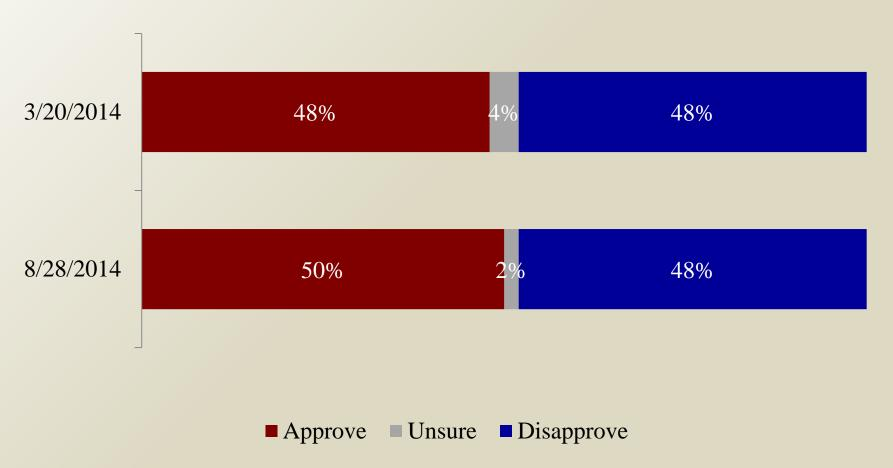


Medicare



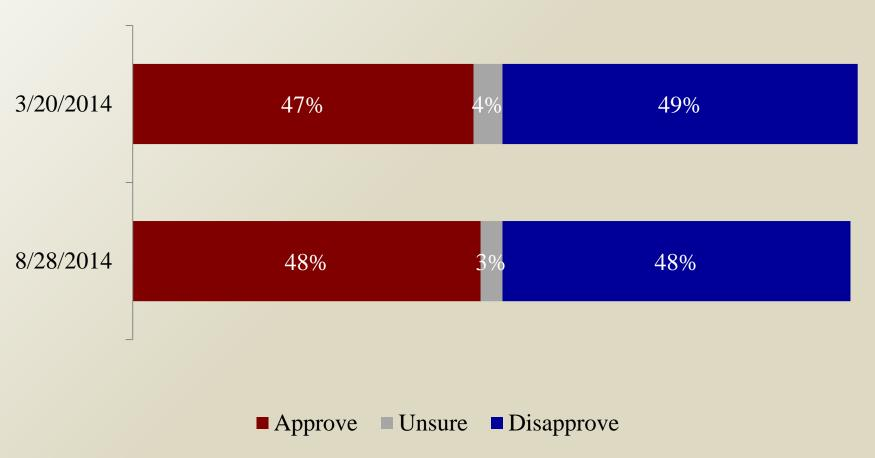


Standing up for the middle class



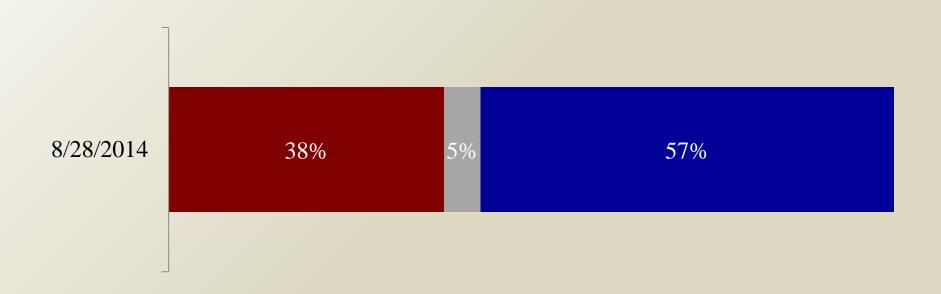


Representing middle class values





Immigration

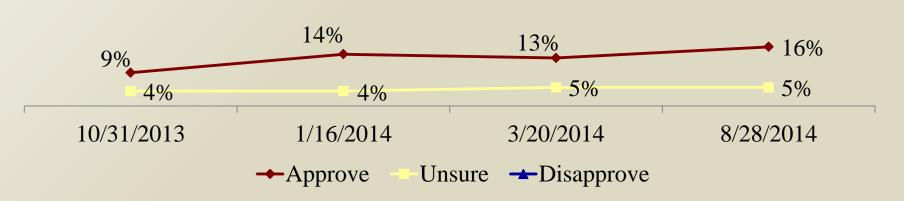


■ Approve ■ Unsure ■ Disapprove



How would you rate the job Congress is doing? Do you approve or disapprove of the job they are doing?



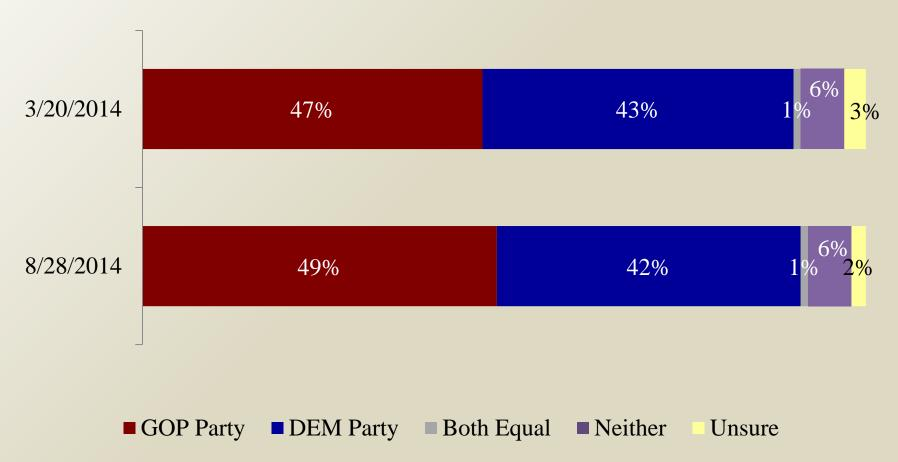


August 23-28, 2014/ N=1,000 Registered "likely" voters/SPLIT SAMPLE A/B/ $\pm 3.1\%$ M.O.E.



I am going to read you a list of issues. Please listen as I read the list and tell me, for each one, whether you have more confidence in...
the Republican Party or the Democratic Party - to deal with this issue.

The economy

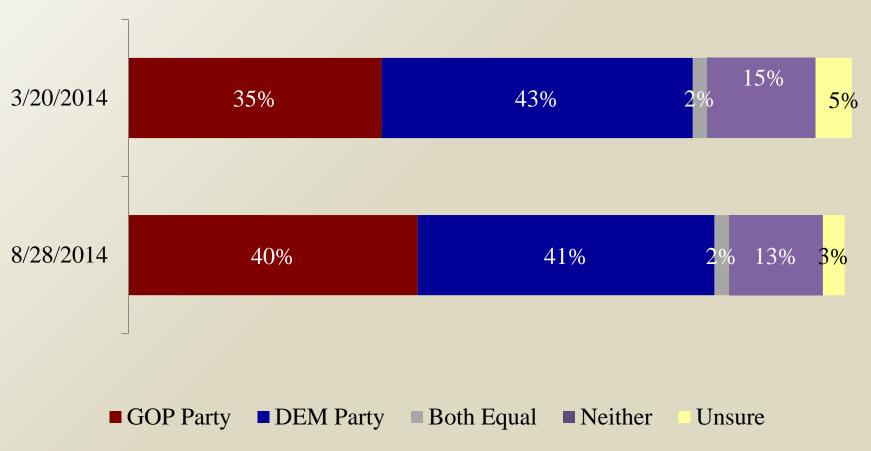


August 23-28, 2014/ N=1,000 Registered "likely" voters/SPLIT SAMPLE A/B/ $\pm 3.1\%$ M.O.E.



I am going to read you a list of issues. Please listen as I read the list and tell me, for each one, whether you have more confidence in... the Republican Party or the Democratic Party - to deal with this issue.

Solving problems

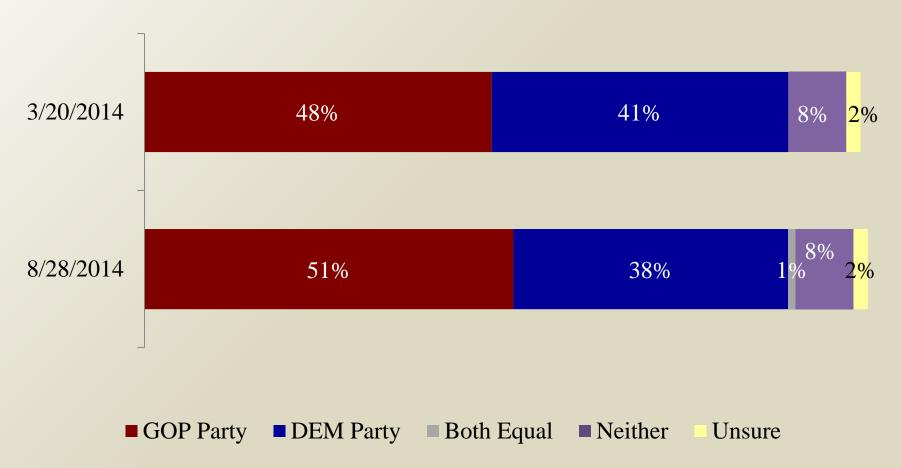


August 23-28, 2014/ N=1,000 Registered "likely" voters/SPLIT SAMPLE A/B/ $\pm 3.1\%$ M.O.E.



I am going to read you a list of issues. Please listen as I read the list and tell me, for each one, whether you have more confidence in... the Republican Party or the Democratic Party - to deal with this issue.

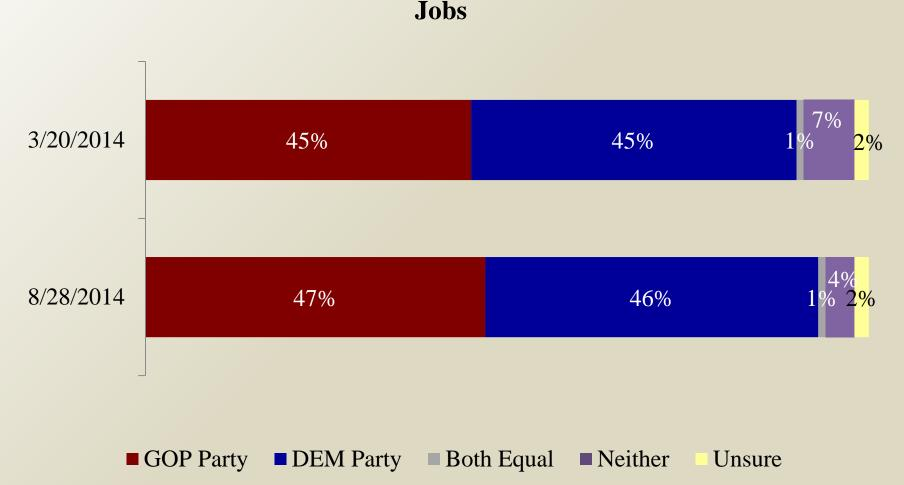
The federal budget and spending



August 23-28, 2014/ N=1,000 Registered "likely" voters/SPLIT SAMPLE A/B/ $\pm 3.1\%$ M.O.E.



I am going to read you a list of issues. Please listen as I read the list and tell me, for each one, whether you have more confidence in...
the Republican Party or the Democratic Party - to deal with this issue.

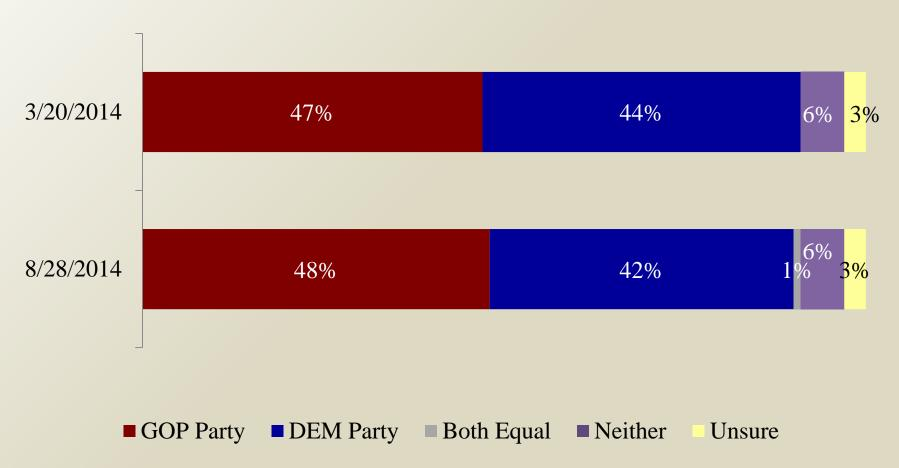


August 23-28, 2014/ N=1,000 Registered "likely" voters/SPLIT SAMPLE A/B/ $\pm 3.1\%$ M.O.E.



I am going to read you a list of issues. Please listen as I read the list and tell me, for each one, whether you have more confidence in... the Republican Party or the Democratic Party - to deal with this issue.

Taxes

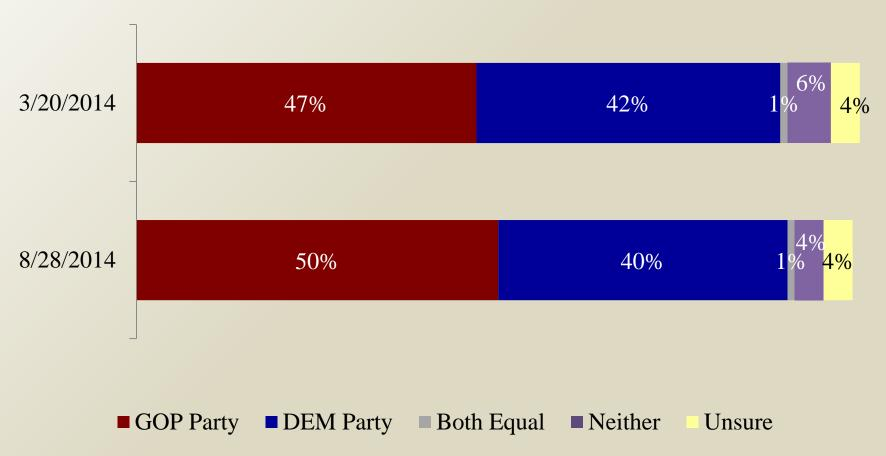


August 23-28, 2014/ N=1,000 Registered "likely" voters/SPLIT SAMPLE A/B/ $\pm 3.1\%$ M.O.E.



I am going to read you a list of issues. Please listen as I read the list and tell me, for each one, whether you have more confidence in...
the Republican Party or the Democratic Party - to deal with this issue.



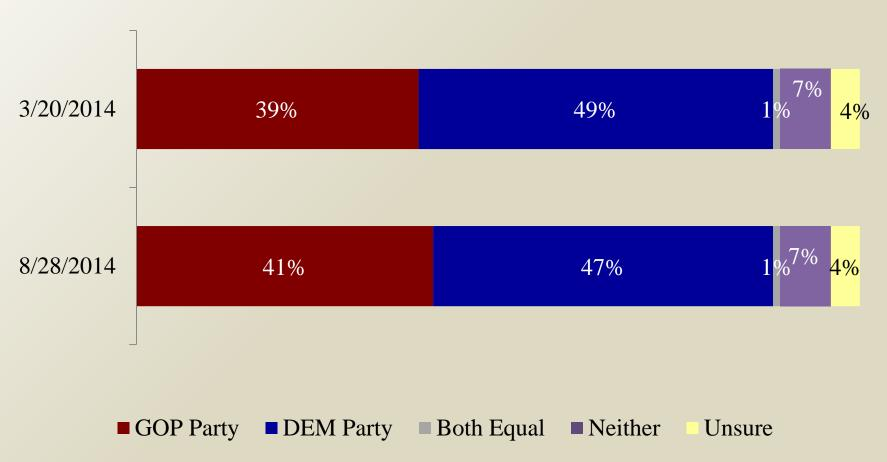


August 23-28, 2014/ N=1,000 Registered "likely" voters/SPLIT SAMPLE A/B/ $\pm 3.1\%$ M.O.E.



I am going to read you a list of issues. Please listen as I read the list and tell me, for each one, whether you have more confidence in... the Republican Party or the Democratic Party - to deal with this issue.

Social Security

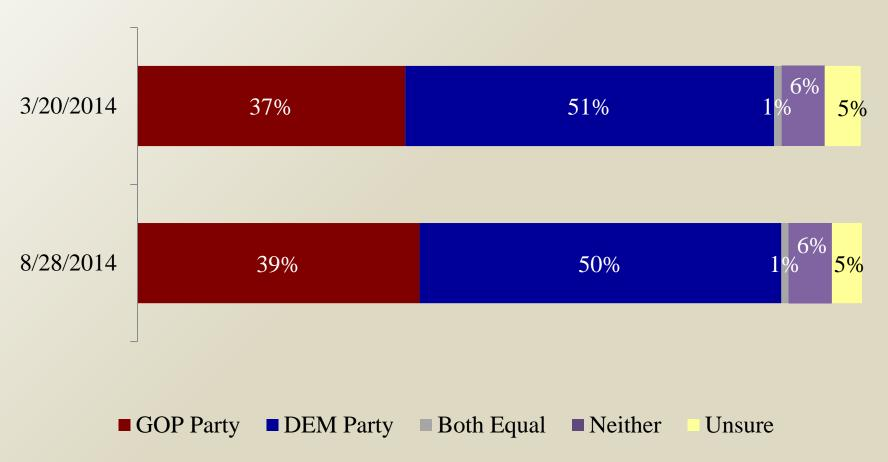


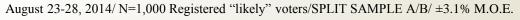
August 23-28, 2014/ N=1,000 Registered "likely" voters/SPLIT SAMPLE A/B/ $\pm 3.1\%$ M.O.E.



I am going to read you a list of issues. Please listen as I read the list and tell me, for each one, whether you have more confidence in...
the Republican Party or the Democratic Party - to deal with this issue.

Medicare

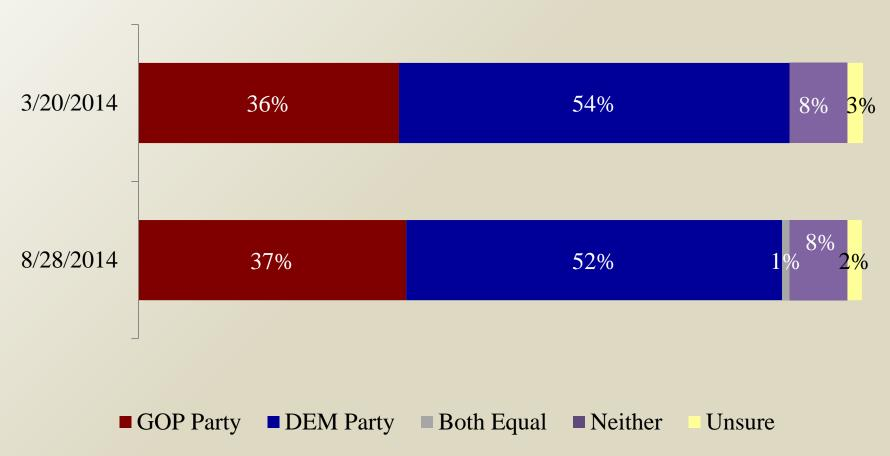


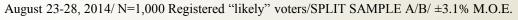




I am going to read you a list of issues. Please listen as I read the list and tell me, for each one, whether you have more confidence in... the Republican Party or the Democratic Party - to deal with this issue.

Standing up for the middle class

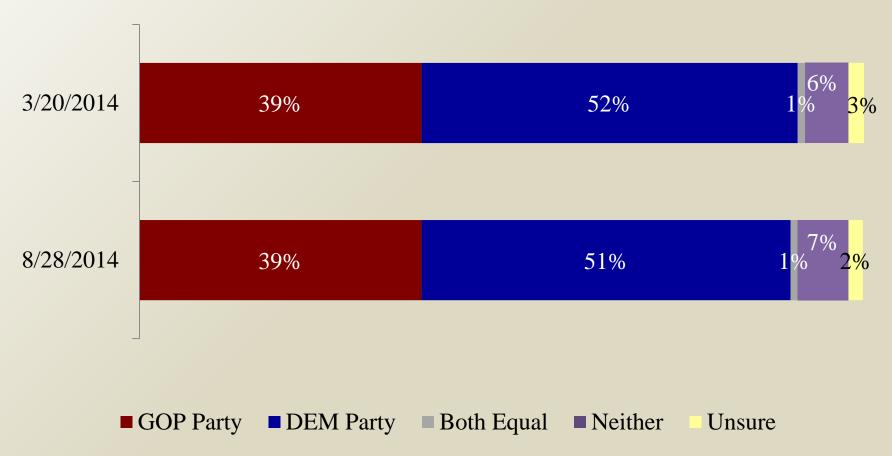






I am going to read you a list of issues. Please listen as I read the list and tell me, for each one, whether you have more confidence in... the Republican Party or the Democratic Party - to deal with this issue.

Representing middle class values

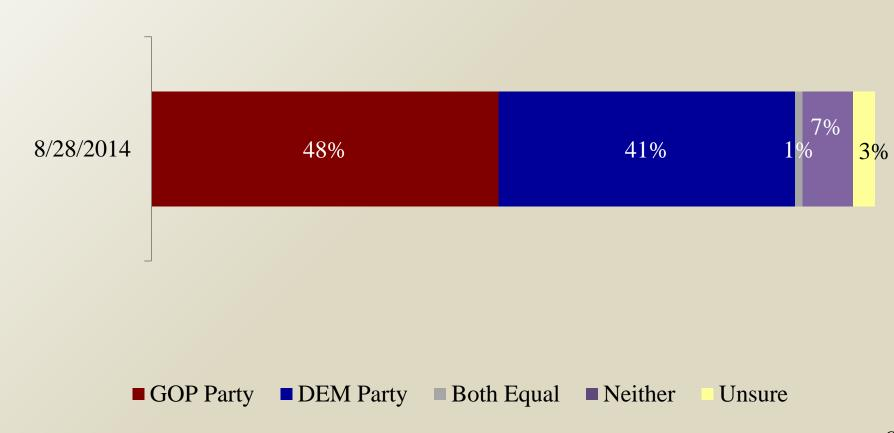


August 23-28, 2014/ N=1,000 Registered "likely" voters/SPLIT SAMPLE A/B/ $\pm 3.1\%$ M.O.E.



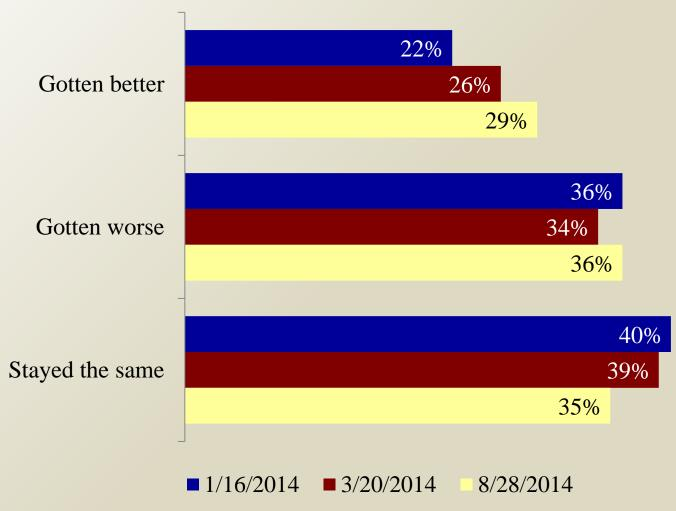
I am going to read you a list of issues. Please listen as I read the list and tell me, for each one, whether you have more confidence in...
the Republican Party or the Democratic Party - to deal with this issue.







Do you think that your personal economic situation has gotten better, worse, or stayed the same over the past four years?

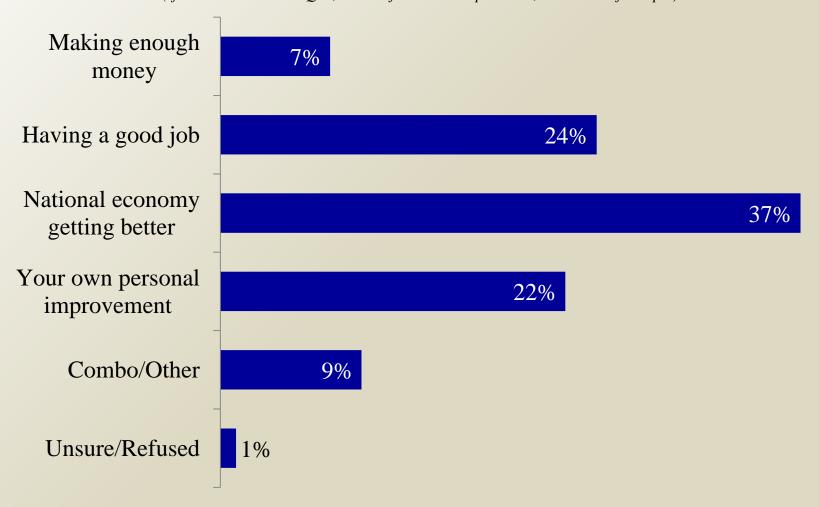


August 23-28, 2014/ N=1,000 Registered "likely" voters/SPLIT SAMPLE A/B/ $\pm 3.1\%$ M.O.E.



What would you say is the economic issue that makes you feel things have gotten better? Would you say that it is... making enough money, having a good job, the national economy getting better, or your own personal improvement?

(If "Gotten better" in Q29, Asked of N= 290 Respondents, or 28.6% of Sample)

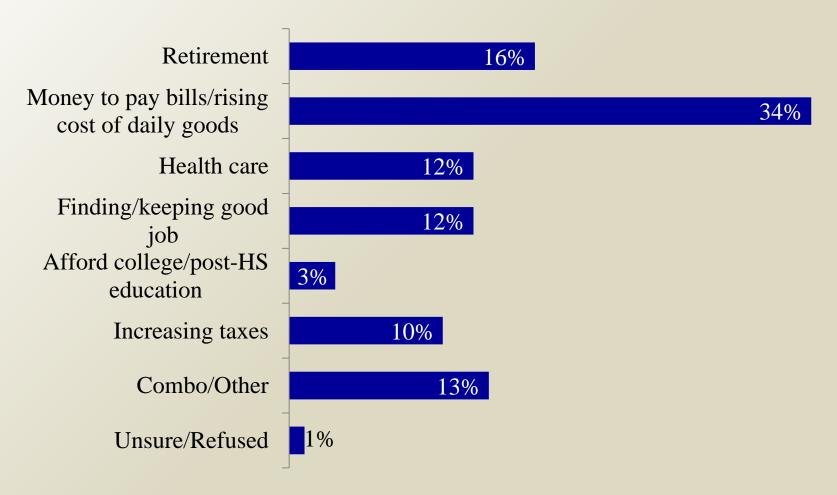


August 23-28, 2014/ N=1,000 Registered "likely" voters/SPLIT SAMPLE A/B/ $\pm 3.1\%$ M.O.E.



What would you say is the economic issue that personally worries you the most? Would you say that it is... having a secure retirement, having enough money to pay your bills and the rising cost of daily goods, affordable health care, finding or keeping a good job, having enough money to afford college or post high school education, or increasing taxes?

(If "Gotten worse" in Q29, Asked of N= 362 Respondents, or 35.7% of Sample)



August 23-28, 2014/ N=1,000 Registered "likely" voters/SPLIT SAMPLE A/B/ $\pm 3.1\%$ M.O.E.



What would you say is the economic issue that makes you think things are about the same? Would you say that it is... worries about your job security, having enough money to pay your bills and the rising cost of daily goods, health care costs, your own personal issues, having enough money to afford college or post high school education, or increasing taxes?

(If "Stayed the same" in Q29, Asked of N= 358 Respondents, or 35.3% of Sample)

