October 27-31, 2013/ N=1,000 Registered "likely" voters / \pm 3.1% M.O.E.



THE GEORGE WASHINGTON BATTLEGROUND POLL

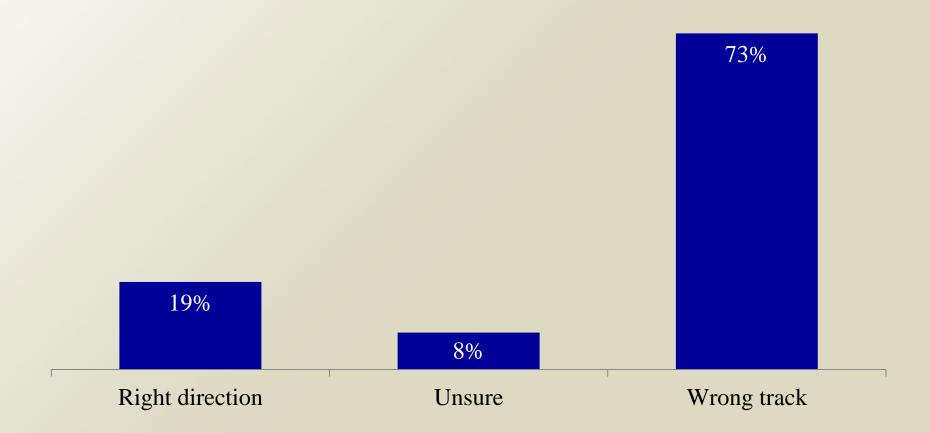
A national survey of 1,000 Registered "Likely" Voters



October 27-31, 2013/ N=1,000 Registered "likely" voters / $\pm 3.1\%$ M.O.E.



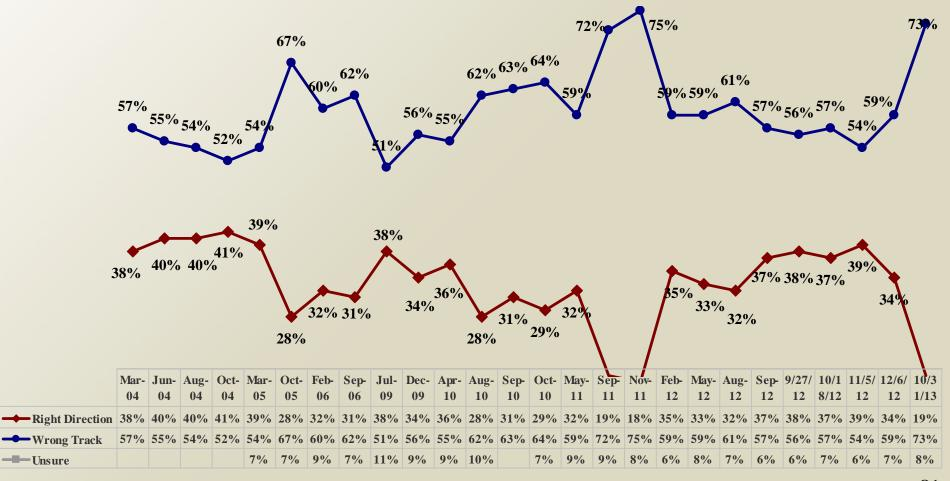
Do you feel things in the country are going in the right direction, or do you feel things have gotten off on the wrong track?



October 27-31, 2013/ N=1,000 Registered "likely" voters / \pm 3.1% M.O.E.



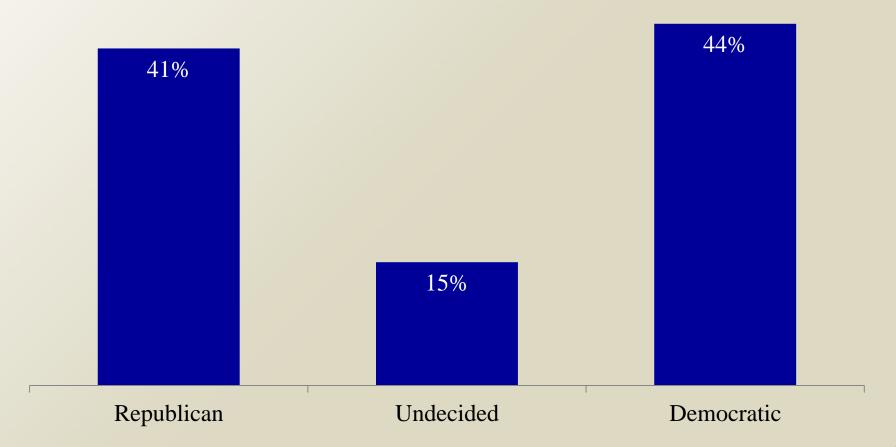
Do you feel things in the country are going in the right direction, or do you feel things have gotten off on the wrong track?



October 27-31, 2013/ N=1,000 Registered "likely" voters / $\pm 3.1\%$ M.O.E.



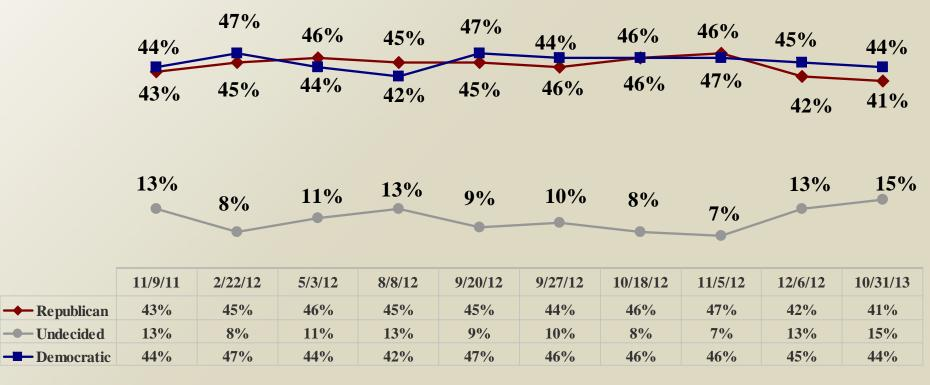
If the election for Congress were being held today, and you had to make a choice, would you be voting for the Republican candidate or the Democratic candidate, in your Congressional district?



October 27-31, 2013/ N=1,000 Registered "likely" voters / ±3.1% M.O.E.



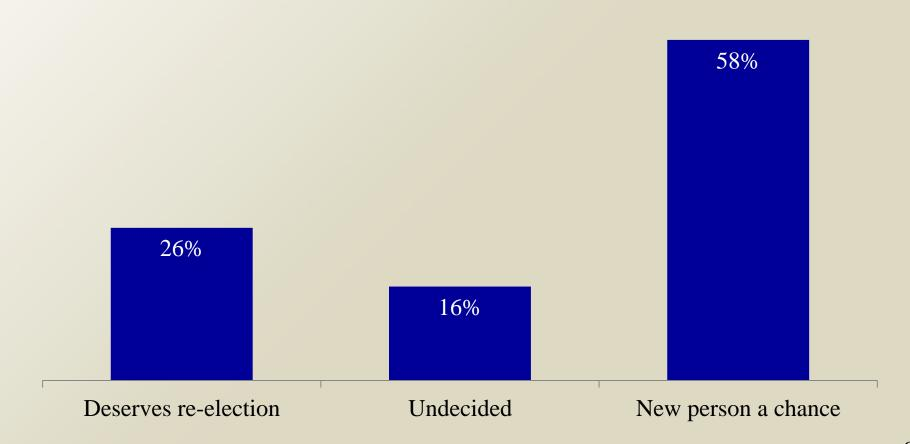
If the election for Congress were being held today, and you had to make a choice, would you be voting for, the Republican candidate or the Democratic candidate, in your Congressional district?



October 27-31, 2013/ N=1,000 Registered "likely" voters / ±3.1% M.O.E.



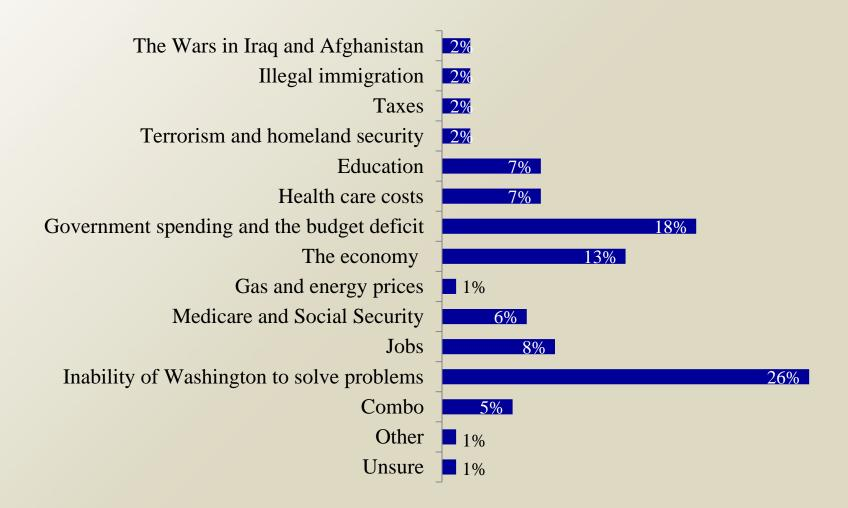
Do you think your Member of Congress has performed their job well enough to deserve re-election, or do you think it's time to give a new person a chance?



October 27-31, 2013/ N=1,000 Registered "likely" voters / ±3.1% M.O.E.



Now I would like to read you a list of issues that some people from this part of the country have said are important for Congress to focus on. Please listen as I read the list and tell me which <u>one</u> issue you think is <u>most</u> important.

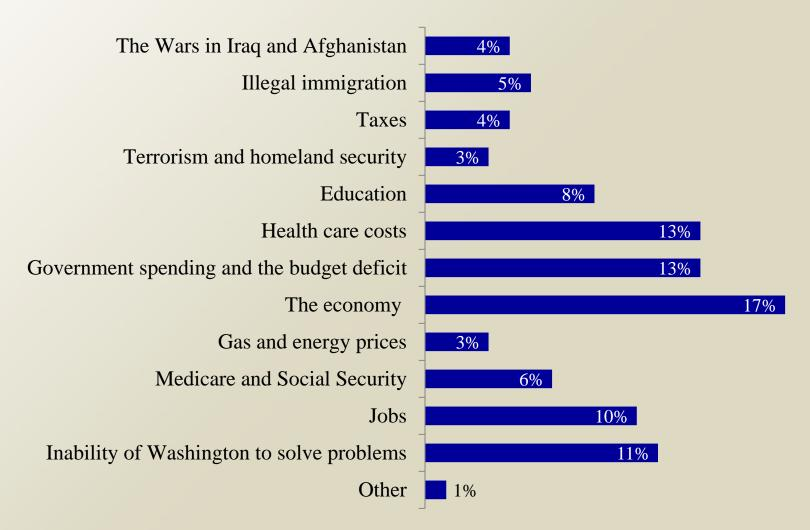


October 27-31, 2013/ N=1,000 Registered "likely" voters / \pm 3.1% M.O.E.



And what would you say is the next most important problem?

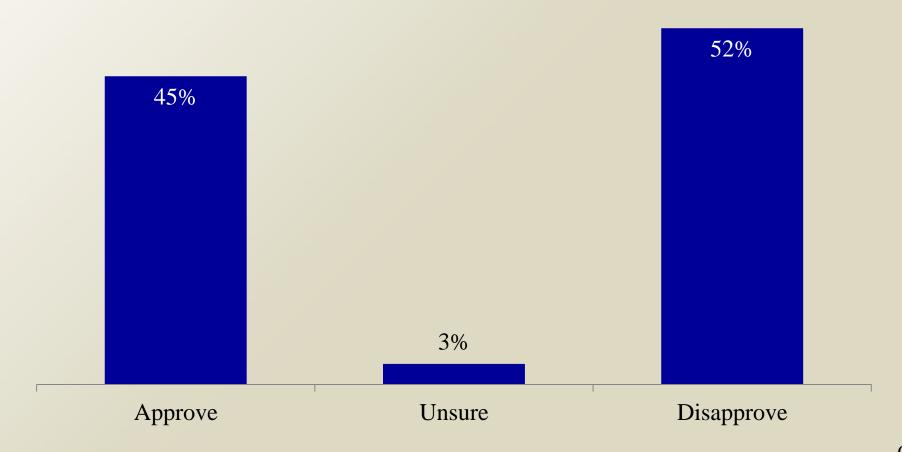
(If choice made in Q4, Asked of N=947 or 93.6% of Sample)



October 27-31, 2013/ N=1,000 Registered "likely" voters / $\pm 3.1\%$ M.O.E.



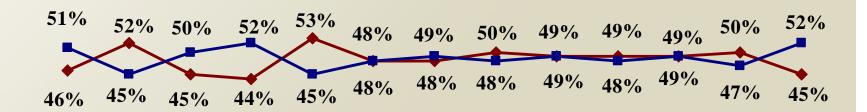
How would you rate the job Barack Obama has been doing as President? Do you approve or disapprove of the job he is doing?



October 27-31, 2013/ N=1,000 Registered "likely" voters / \pm 3.1% M.O.E.



How would you rate the job Barack Obama has been doing as President? Do you approve or disapprove of the job he is doing?

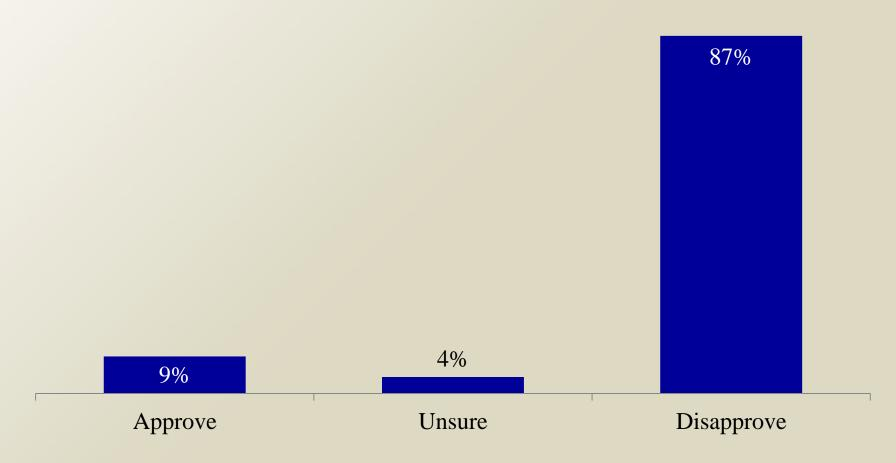


	4%	4%	5%	5%	3%	5%	2%	3%	2%	2%	2%	3%	3%
	10/20/10	5/12/11	9/1/11	11/9/11	2/22/12	5/3/12	8/8/12	9/20/12	9/27/12	10/18/12	11/5/12	12/6/12	10/31/13
→ Approve	46%	52%	45%	44%	53%	48%	48%	50%	49%	49%	49%	50%	45%
— Unsure	4%	4%	5%	5%	3%	5%	2%	3%	2%	2%	2%	3%	3%
Disapprove	51%	45%	50%	52%	45%	48%	49%	48%	49%	48%	49%	47%	52%

October 27-31, 2013/ N=1,000 Registered "likely" voters / ±3.1% M.O.E.



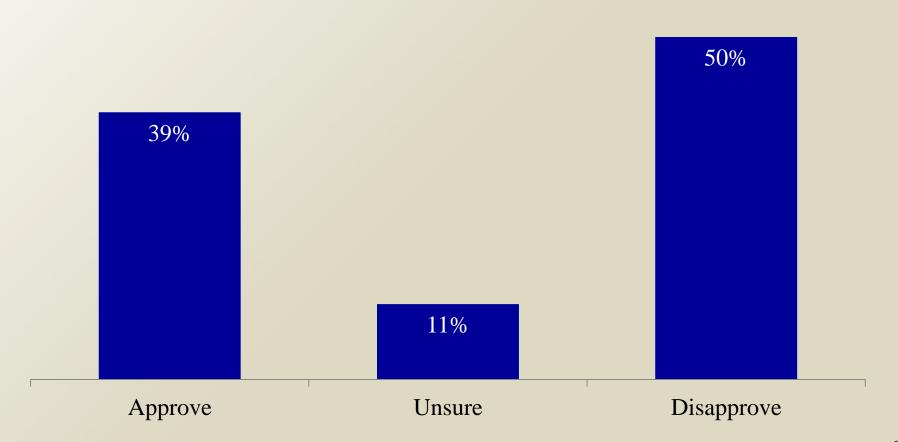
How would you rate the job Congress is doing? Do you approve or disapprove of the job they are doing?



October 27-31, 2013/ N=1,000 Registered "likely" voters / ±3.1% M.O.E.



How would you rate the job <u>your</u> Member of Congress is doing? Do you approve or disapprove of the job they are doing?

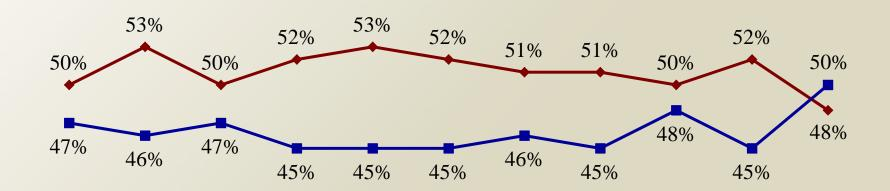


October 27-31, 2013/ N=1,000 Registered "likely" voters / $\pm 3.1\%$ M.O.E.



Now I would like to read you the names of several individuals. For each one, please tell me whether you have heard of that person and if so, whether you have a favorable or an unfavorable impression of that person. If you do not recognize the name, just say so.

Barack Obama



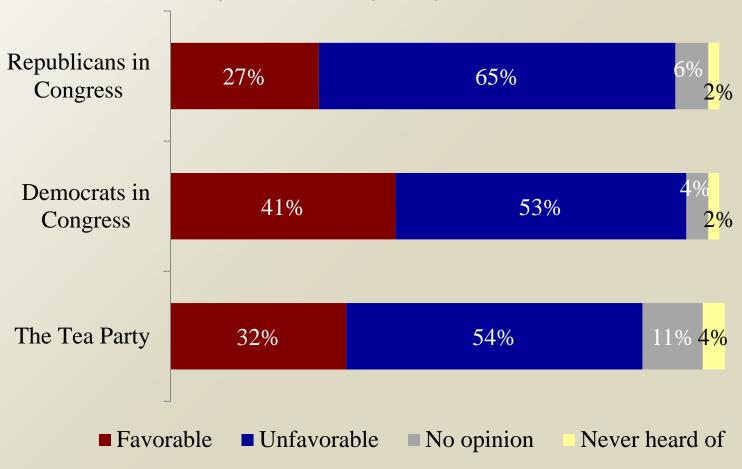
8/8/2012 9/20/2012 9/27/2012 10/4/2012 10/11/2012 10/18/2012 10/25/2012 11/1/2012 11/5/2012 12/6/2012 10/31/2013



October 27-31, 2013/ N=1,000 Registered "likely" voters / ±3.1% M.O.E.



Now I would like to read you the names of some individuals and organizations. For each one, please tell me whether you have heard of that person or organization and if so, whether you have a favorable or an unfavorable impression of that person. If you do not recognize the name, just say so. Here is the first one ...

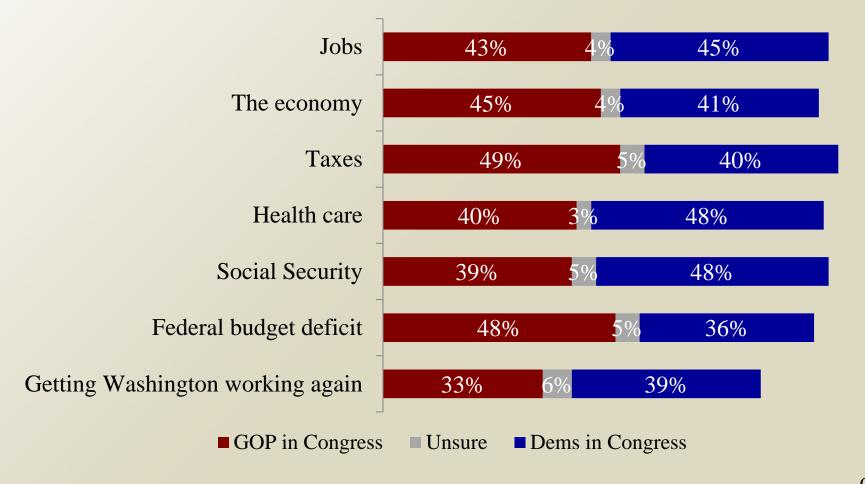


October 27-31, 2013/ N=1,000 Registered "likely" voters / \pm 3.1% M.O.E.



Now, I would like to read you a list of issues that some people have said are important to them. Please listen as I read the list and tell me, for each one, who will better handle this issue -- Republicans in Congress or Democrats in Congress.

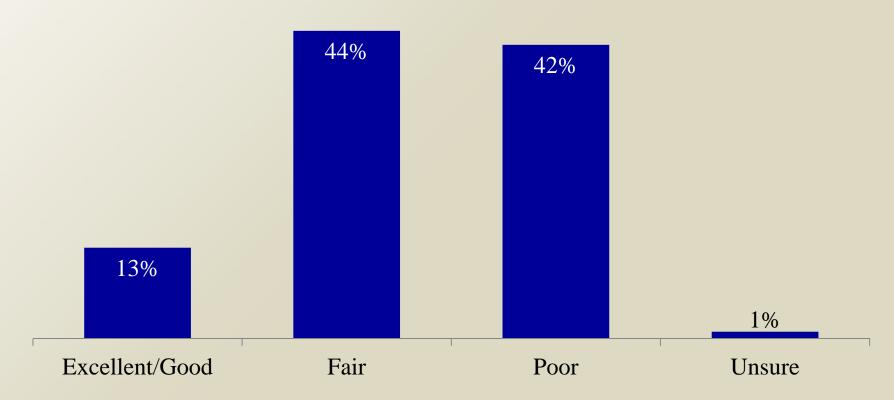
Here is the first one:



October 27-31, 2013/ N=1,000 Registered "likely" voters / \pm 3.1% M.O.E.



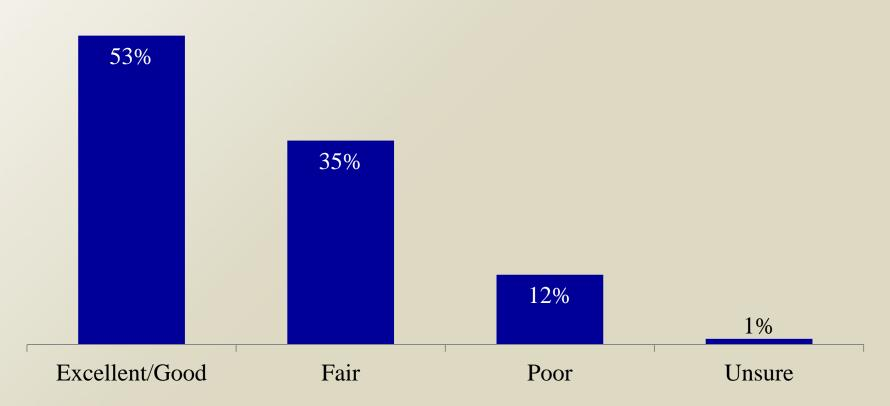
In thinking about the national economy, how would you rate the national economy?



October 27-31, 2013/ N=1,000 Registered "likely" voters / $\pm 3.1\%$ M.O.E.



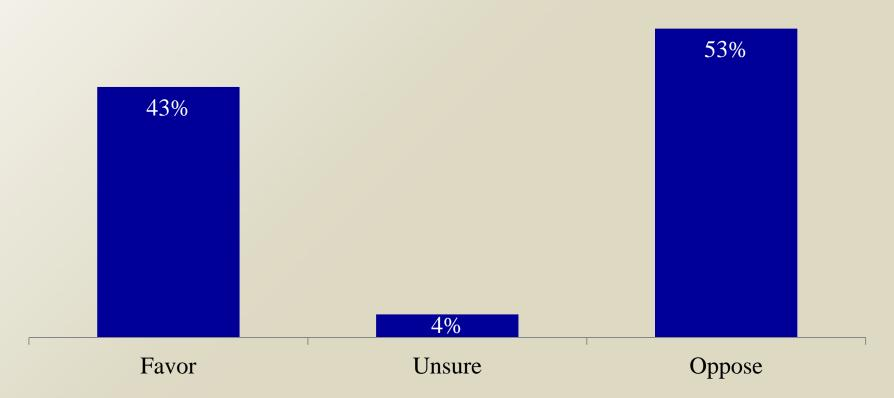
In thinking about your personal economic situation, how would you rate your personal economic situation?



October 27-31, 2013/ N=1,000 Registered "likely" voters / \pm 3.1% M.O.E.



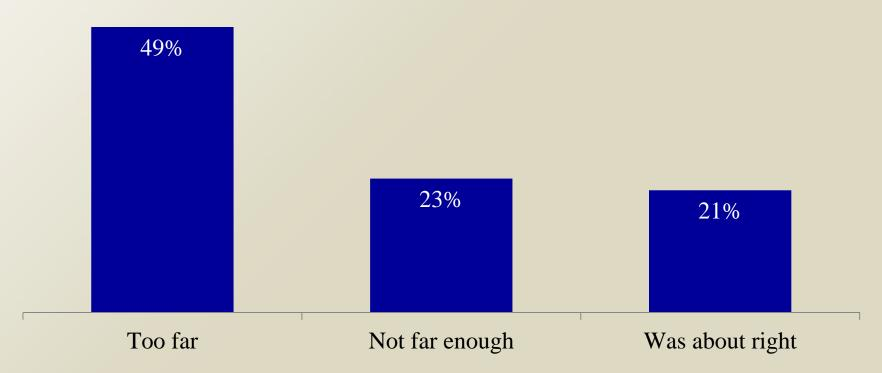
In general, do you favor or oppose the Affordable Care Act, which is also called Obamacare?



October 27-31, 2013/ N=1,000 Registered "likely" voters / $\pm 3.1\%$ M.O.E.



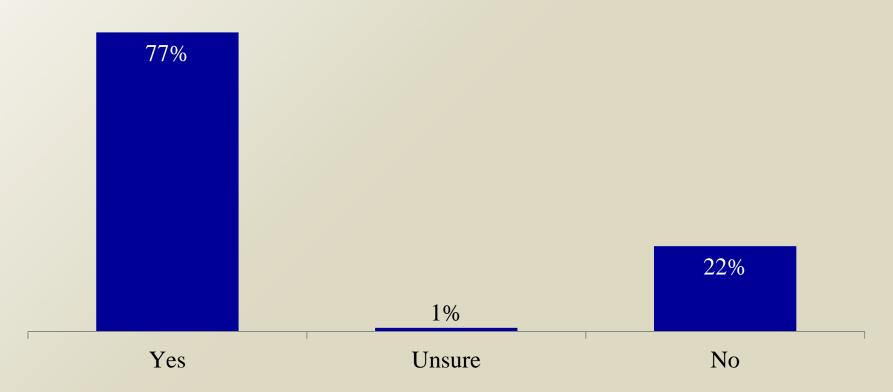
Do you think that the Affordable Care Act, also called Obamacare, went too far, did not go far enough, or was about right?



October 27-31, 2013/ N=1,000 Registered "likely" voters / $\pm 3.1\%$ M.O.E.



Have you seen, read or heard anything about the rollout and beginning of the enrollment period for the Affordable Health Care Act?

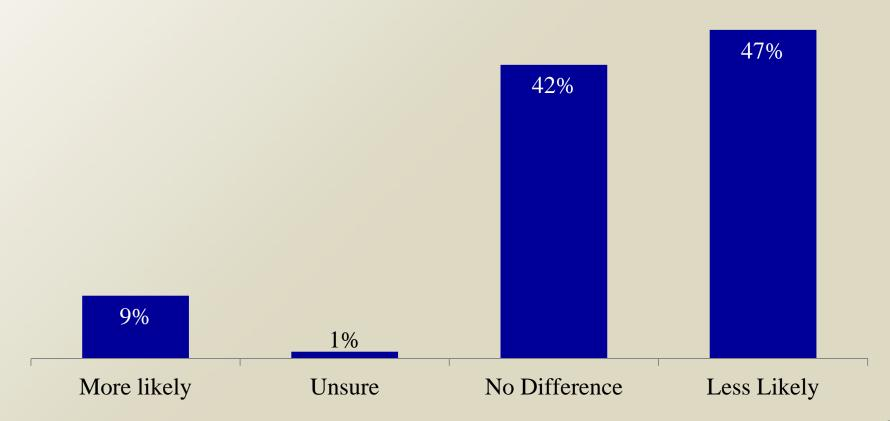


October 27-31, 2013/ N=1,000 Registered "likely" voters / \pm 3.1% M.O.E.



Thinking about what you have seen, read or heard about this rollout, has it made you more likely or less likely to be favorable toward the Affordable Care Act, also called Obamacare, or hasn't it made any difference?

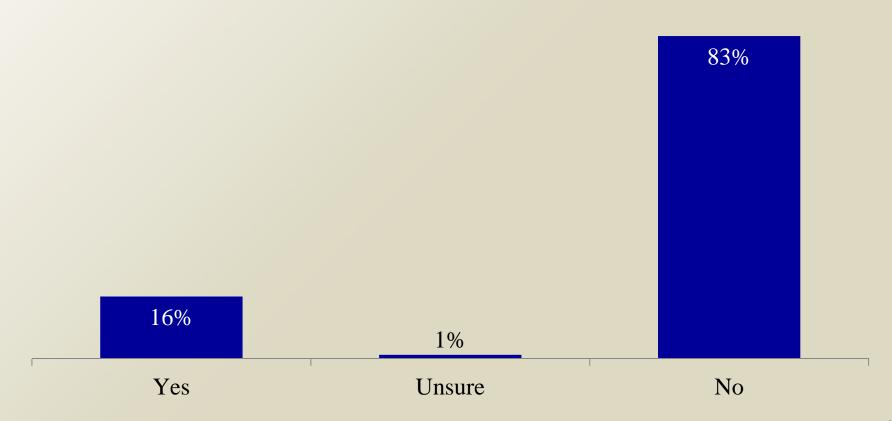
(If choice made in Q24, Asked of N=775, or 76.6% of Sample)



October 27-31, 2013/ N=1,000 Registered "likely" voters / $\pm 3.1\%$ M.O.E.



And, over the past few weeks have you or anyone in your family attempted to shop for health insurance on the new health care exchange websites like healthcare dot gov?

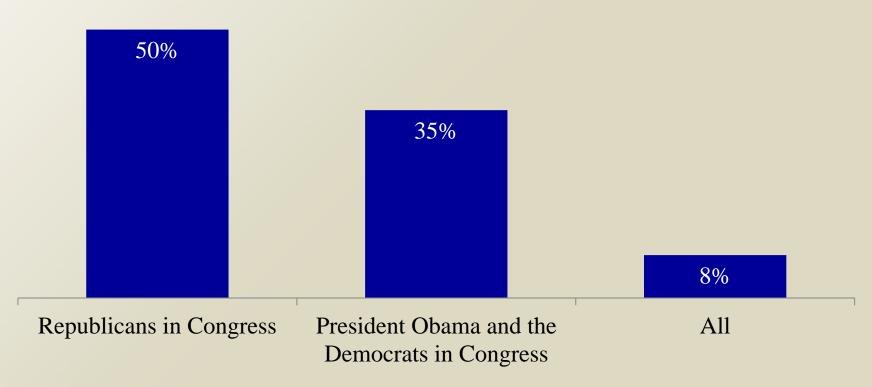


October 27-31, 2013/ N=1,000 Registered "likely" voters / \pm 3.1% M.O.E.



Based on what you know, who do you think was most responsible for the government shutdown? Would you say it was:

Republicans in Congress, or President Obama and the Democrats in Congress?

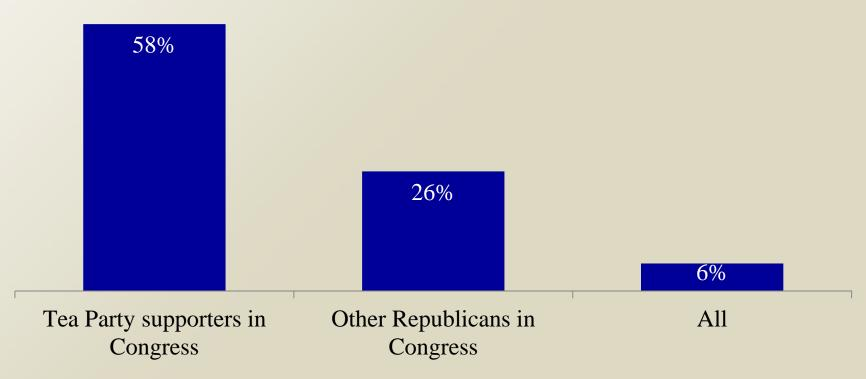


October 27-31, 2013/ N=1,000 Registered "likely" voters / \pm 3.1% M.O.E.



And, do you think that the Republicans most responsible for the government shutdown were: Tea Party supporters in Congress, or other Republicans in Congress?

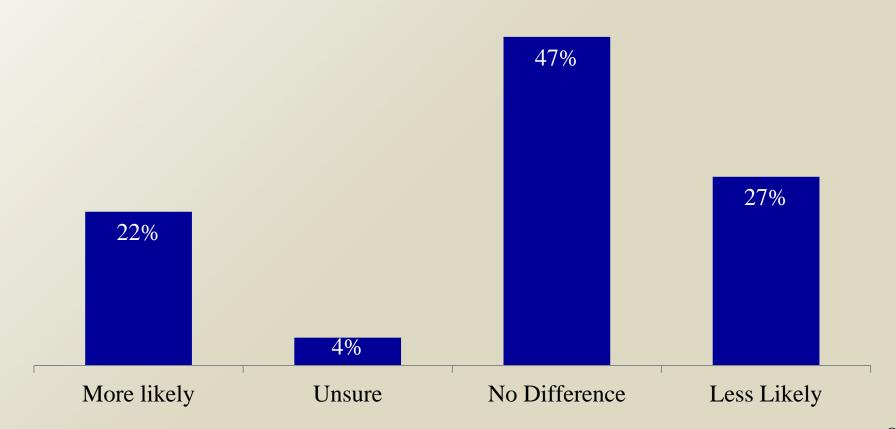
(If choice made in Q27, Asked of N=505, or 50% of Sample)



October 27-31, 2013/ N=1,000 Registered "likely" voters / $\pm 3.1\%$ M.O.E.



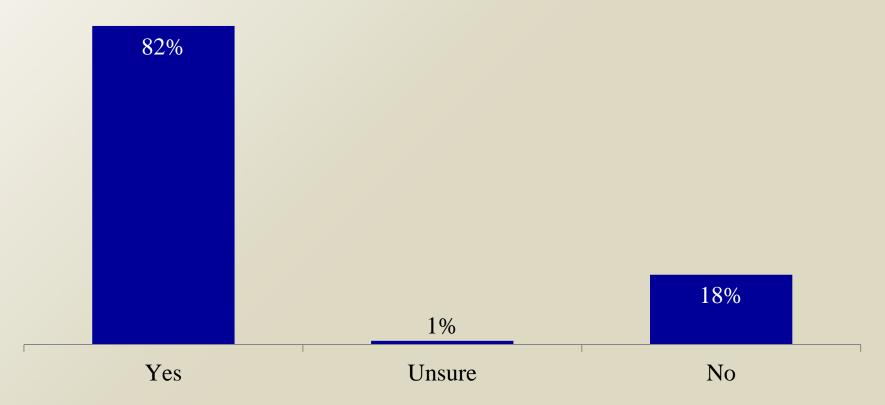
Would you say that this shutdown made you more likely or less likely to vote for your Member of Congress or does it not make any difference to your vote?



October 27-31, 2013/ N=1,000 Registered "likely" voters / $\pm 3.1\%$ M.O.E.



Have you seen, read, or heard that the deal to end the government shutdown only provides funding through January 15th?



October 27-31, 2013/ N=1,000 Registered "likely" voters / $\pm 3.1\%$ M.O.E.



Does this information make you more likely or less likely to vote to re-elect your Member of Congress, or does this not make any difference?

